QRD-Mamdani FIS for Digital Image Watermarking

Areej M. Abduldaim*1, Raghad I. Sabri*2

*University of Technology, Department of Applied Sciences Baghdad, Iraq

Abstract - The use of linear algebra and fuzzy theory significantly increases in image processing. In particular, digital image watermarking accounted for the bulk of the use of these two categories of mathematics. For this reason, in this paper, the QR decomposition method and the Fuzzy Inference System (Mamdani type) is applied to the host image in order to determine the appropriate position to insert the bits of the watermark into the cover image according to the parameter obtained from the Fuzzy Inference System. This parameter controls the rate of the visibility of the watermarked image compared with the host image. After that, some attacks are shed for testing the robustness and the imperceptibility of the proposed technique.

Keywords — Fuzzy Inference System; QR decomposition; watermarked image; the Peak Signal to Noise Ratio(PSNR); normalized correlation(NC).

I. INTRODUCTION

This Linear algebra is a subfield of mathematics interested with matrices, vectors, and linear transforms. It is a fundamental key to the field of image processing, from symbols used to describe the approach of algorithms to the enforcement of algorithms in code. Furthermore, linear algebra plays an important role in image processing, particularly in watermarking.

On the other hand, Fuzzy theory has become the cornerstone of many important sciences today. With the gradual transition of science into the digital world, fuzzy logic has become one of the most important influences in the development of the rest of science, including image processing. Digital watermarking techniques depends on many factors to insert the information of the watermark into the cover image. Fuzzy Inference System (FIS) [1] is one of these factors that used to control the decision of how to embed bits of the watermark depending on the goal to be achieved.

Digital image watermarking is information (the watermark) hiding into the digital data. In other words, to affirm the originality of the data; the embedded secret image can be specified or extracted later. Digital watermarking is the first kind of mechanisms to better the impartiality and reliability of digital data. Lately, authentication is one of the major watermarking requirements in image processing applications [2].

Imran and Harvey proposed in [3] a blind adaptive color image watermarking technique depending on PCA, SVD, and HVS. To improve the perceptual quality of the watermarked image PCA is used to decorrelate the three color channels of the cover image. While the HVS and FIS worked to further improve both robustness and imperceptibility by choosing a suitable running scale, for this reason, regions more susceptible to noise can be added with additional information as compared to fewer susceptible regions.

Typically the goodness of the watermarked image is handled in [4] by locating the adaptable running factor for every demarcation pixel intensity. The HVS (texture masking) and FIS were used in order to set the adaptable scaling factor. To enhance the security grade and robustness DWT has been used. This improvement is owing to the irregular apportionment of the watermark within the image through the transform converse. The algorithm of using (SVD) in order to decompose LH; and HL subbands is given.

A novel robust watermarking scheme is implemented relying on DWT and SVD using Fuzzy Logic and Genetic Algorithm. Fuzzy logic system is used to find the strength of watermark that has to be added to the original image while embedding [5].

The essential difficulty for creating a new watermarking scheme is typically the stalemate between impressionability plus robustness. Lalani and Doye [6] proposed a technique tries to solve this problem by designing a fuzzy inference system (FIS) based on just-noticeable distortion (JND) that takes into consideration the image characteristics for deciding the transparency of the cover signal. apply a worthy tool in numerical linear algebra named SVD to the HL band obtained from the 3rd level of DWT to obtain the modified component.

Authors in [7] used the DWT and then develops a DWT-SVD path using the band LL obtained from the 2-level DWT. Even if DWT has a broad scope of implementation but when combined both SVD and DWT it will boost the robustness of the extracted watermark. A new SVD and Neural Network based robust image watermarking method is proposed in [8]. The proposed method is supposed to offer better quality and robustness for the image under different types of attacks and under copy move forgery attacks.

In the proposed work in [9], an authentication technique has been developed in the wavelet domain

of a medical image. The authentication message is embedded in the singular values of Region of Non-Interest (RONI) pixels. The watermark strength of the pixels in the RONI portion is predicted using fuzzy inference rules, Singular Value Decomposition (SVD) is applied to the HL details of the RONI.

Firstly in [10] Fan and Wu decompose the cover image using the complex wavelet transform. Secondly, the selection of the singular value of the low-frequency coefficients is made as an embedded factor, which hides the watermark perfectly. Ultimately, as a fuzzy clustering feature vectors, image high frequency texture features and low frequency background, that are regarding human visual masking, are utilized in order to set the different embedding strength.

Motivated by the above, this paper focus on a digital watermarking algorithm depends primarily on QR factorization which is taken into consideration for the first time in the watermarking techniques common side by side with the Fuzzy Inference System (FIS). This work investigates the robustness and the imperceptibility in the frequency domain of QR. Moreover, in this paper, various attacks are adopted to explain the advantages of the given digital image watermarking.

The rest of this paper is ordered as follows. In Section 2,3 and 4 basic important information of QR and FIS are covered concisely. Section 5 devoted to present the proposed algorithm. Section 5 of this paper particularized to explain the experimental results and discussion. Finally, the conclusion is documented in Section 7.

II. QR DECOMPOSITION

The QR decomposition, also known as QR factorization in linear algebra is a linear operation that factors a real square matrix A into matrices: an orthogonalmatrix Q and an upper triangular matrix R. The uses of QR decomposition are varied and the best uses are solving the linear least squares problem. Additional uses involve the QR method and calculating the SVD of a matrix. Numerous ways for finding the QR matrix decomposition exist; in particular the (Gram Schmidt) method, Givens rotations, and Householder transformations. QR factorization for a 3x3 matrix can be presented as[11]:

$$A = QR = [Q_1, Q_2, Q_3] \begin{bmatrix} R_{11} & R_{12} & R_{13} \\ 0 & R_{22} & R_{23} \\ 0 & 0 & R_{33} \end{bmatrix}$$

III. DISCRETE COSINE TRANSFORM

DCT represents a technique for converting the signal from time domain representation to frequency band form. For a given image A of size $n \times n$, in

digital image processing, the two-dimensional DCT is given as:

$$C_{nm} = \alpha n \alpha m \sum_{i=0}^{I-1} \sum_{j=0}^{J-1} Z_{ij} \left(\frac{\cos(2\pi i + 1) n}{2I} \right) \left(\frac{\cos(2\pi j + 1) m}{2J} \right)$$
for $0 \le n \le I - 1$ and $0 \le m \le J - 1$

$$\alpha n = \begin{cases} \frac{1}{\sqrt{J}}, & n = 0 \end{cases}$$

$$\begin{split} \alpha n &= \begin{cases} \frac{1}{\sqrt{J}}\,, & n = 0 \\ \frac{2}{\sqrt{J}}\,, & 1 \leq n \leq J - 1 \end{cases} \\ \alpha m &= \begin{cases} \frac{1}{\sqrt{I}}\,, & m = 0 \\ \frac{2}{\sqrt{I}}\,, & 1 \leq m \leq I - 1 \end{cases} \end{split}$$

Dct is characterized by the property that most of the important optical functions are concentrated around the image in a few DCT parameters and therefore we observe the use of DCT frequently in image compression applications[12],[13].

IV. FUZZY INFERENCE SYSTEM

Fuzzy inference system illustrates the procedure of deriving the mapping from a specific stimulus to a suitable result utilizing fuzzy logic. Two kinds of these systems are familiar: Mamdani-type and Sugeno-type which can be implemented through fuzzy logic Toolbox. Mamdani's method represents among the first control systems built using fuzzy set theory which is the most common method used. The procedure of fuzzy inference includes Fuzzy variables and corresponding membership functions, logic operators and if-then rules.

Fuzzy inference system is also called the rule base, which consists of the fuzzy rules. These rules combine one or more fuzzy set utilizing the fuzzy operators AND, OR, and NOT. The valuation of fuzzy rules is executed by the inference system to employ the aggregate function. These operation combines a weight parameter of the resultant part of all relevant rules in a fuzzy set to obtain the output. On output, the fuzzy inference system can not supply fuzzy values that can only operate, so it is needful to provide precise values. This stage is done using membership functions. many values will be obtained from the degrees of membership functions. To determine the accurate value to use, one of the four methods can be applied which is: Centroid, Max, Sum, and Probor. Using one of these methods, one output value will be obtained from the total output values. In this method, we use the Centroid concept to find the weighing parameter [14].

A. Fuzzy Variables and Membership Functions

One of the steps or stages of implementing a fuzzy inference system is processed the given information

and classify the grade of results to which they belong utilizing membership functions. One of the mathematical functions used in the FIS is a membership function which takes the given information to a grade of membership between [0,1]. There are several shapes of membership functions, they are not limited to triangular and trapezoidal functions. Any form for membership functions can be adopted mathematically defined according to the demands of the case. The input variables used in our system are Edge sensitivity and contrast sensitivity while the membership functions used are triangular functions[15].

$$\mu_{A}(x) = \begin{cases} 0, & x \le a \\ \frac{x - a}{m - a}, & a < x \le m \\ \frac{b - x}{b - m}, & b < x < m \\ 0, & x \ge b \end{cases}$$

B. Rules of Inference and Logic Operators

Rules of inference represent all fuzzy rules aggregating the various variables of a fuzzy inference system. These rules take the following form:

- If (condition 1) and $\/$ or condition (N) then (action on the outputs)

Inference rules are crafted using a fuzzy logical operator such as AND or OR. After we apply the rules using the "AND" or "OR" operator, the output value is obtained with the minimum or maximum input values respectively[14].

V. METHODOLOGY

In this section, we propose a protection scheme for improving watermarking relies on FIS and QR Matrix Decomposition. The proposed watermarking scheme can be characterized as follows:

A. Embedding Algorithm

The process of embedding the watermark into the cover image based on FIS and QRD is illustrated by Fig. 1, and the detailed steps are listed as follows.

- 1. Input the cover image which is a grayscale image of size 512×512 pixels and the watermark image is a binary image of size 64×64 pixels.
- 2. Partition the cover image into 8×8 blocks.
- 3. Implement the DCT to each block.
- 4. Find the edge sensitivity and contrast sensitivity of each block resulted from the DCT.
- 5. Input the edge and contrast sensitivity parameters to the Mamdani Fuzzy Inference System (FIS) built on 9 fuzzy rules to generate the weight factor α.

- 6. Implement the QR matrix decomposition method to each 8×8 blocks obtain in step 2 of the cover image.
- 7. Embedding binary watermark bits in R submatrix

$$R\{i,j\}(1,1)=R\{i,j\}(1,1) - mod(R\{i,j\}(1,1), \alpha) + T1 \text{ if } w(i,j) = 1$$

$$R\{i,j\}(1,1)=R\{i,j\}(1,1) - mod(R\{i,j\}(1,1), \alpha) + T2 if w(i,j) = 0$$

Where α represents the weight factor gained from the designed fuzzy inference system (FIS) and $T1 = 0.75 * \alpha$, $T2 = 0.25 * \alpha \mod$ (.) is the modulo operation.

8. Convert block to the matrix and obtain the watermarked image.

The following figure illustrates the above steps: Follows

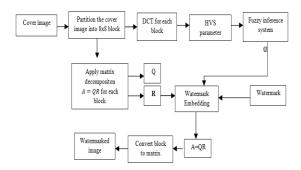


Fig. 1: Block Diagram of The Embedding Algorithm

B. Extraction Algorithm

The process of extracting the watermark of the proposed method is illustrated in Fig. 2. As can be seen, the cover image is unrequired in the extracted process of the watermark. The detailed extraction steps are given as follows.

- 1.Input the watermarked image with size 512×512 and convert this image to grayscale image.
- 2. Partition the watermarked image into 8×8 blocks.
- 3. Implement the DCT to each block.
- 4. Find the edge sensitivity and contrast sensitivity of each block resulted from the DCT.
- 5. Input the edge and contrast sensitivity parameters to the Fuzzy Inference System (FIS) to generate the weight factor β .
- 6. Implement the QR matrix decomposition method to each 8×8 blocks obtain in step 2 of the cover image.
 - 7. The watermark bit is extracted as follows:

$$w(i,j) = 0$$
 if $mod(R1\{i,j\}(1,1),\beta) < ave$
 $w(i,j) = 1$ if $mod(R1\{i,j\}(1,1),\beta) > ave$

where β represents the weight factor gained from the designed fuzzy inference system (FIS) and ave = (T1 + T2)/2 represents the average.

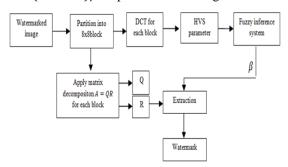


Fig. 2: Block Diagram of The Extraction Algorithm

VI. EXPERIMENTAL RESULTS

In this section, some experiments are performed to assess the imperceptibility and robustness of the proposed watermarking algorithm. The proposed image watermarking technique is examined with different grayscale cover images of size 512×512. A binary image of size 64×64 is utilized as a watermark image. Table 1 shows the watermark and the images used to test the proposed algorithm.

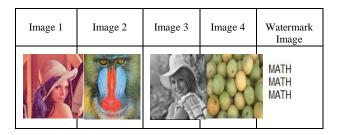


Table 1: The Watermark and the Images used to Test the Proposed Algorithm

To evidence the soundness of the proposed watermarking algorithm, some results are clarified. Five sorts of attacks were utilized to test the robustness of the proposed watermarking algorithm.

In general, the performances of image watermarking techniques are measured by the robustness, invisibility, computation complexity, etc.

PSNR as a good tester for the watermark visibility assess and it is given by the following equation:

$$\begin{split} \text{PSNR} &= 10 log_{10}(\frac{\text{MAX}^2}{\text{MSE}}).\\ \text{where} \\ \text{MES} &= \frac{1}{pq}\sum_{i=0}^{p-1}\sum_{j=0}^{q-1}[I(i,j)-K(i,j)]^2. \end{split}$$

and MAX is the maximum greyscale value which here is equal to 256.

The matching between the extracted watermark W' and the authentic watermark Wis computed based on NC (a normalized correlation) between W and W'.

$$NC = \frac{\sum_{i} \sum_{j} w(i,j).w^{'}(i,j)}{\sqrt{\sum_{i} \sum_{j} w(i,j)} \sqrt{\sum_{i} \sum_{j} w^{'}(i,j)}}$$

To show the robustness of the proposed mechanism, diverse attacks are implemented on the watermarked image to assess the robustness of the proposed mechanism as shown in Table 2, Table 3 respectively. In salt and pepper noise attack, noise is added to the watermarked image at 1 % density. Another important attack is JPEG compression attack. It is one of the common attacks that our proposed method has a good performance against it.

Table 2: PSNR Values for Different Attacks Implemented to Test Images for the QRD-FIS Algorithm

Types of attacks	PSNR values for watermarked images				
	Image 1	Image 2	Image 3	Image 4	
No attacks	48.445	48.629	48.438	48.382	
Salt and Pepper %	26.959	27.136	26.944	27.092	
JPEG Compressio n	59.466	58.644	58.976	59.083	
Gaussian noise	37.651	37.666	37.662	37.679	
Winer	39.234	35.093	40.719	41.134	
Specklen oise	35.660	35.510	34.975	34.719	

In Table3, results of the NC values are shown against different attacks. High NC values shows the robustness of this method against Salt and Pepper, JPEG Compression and Gaussian attack while Our method does not perform well under the winer attack.

Types of	PSNR values for watermarked images				
attacks	Image 1	Image 2	Image 3	Imag 4	
No attack	1	1	1	1	
Salt and Pepper %1	0.9820	0.9835	0.9824	0.981 6	
JPEG Compressio n	1	1	1	1	
Gaussian noise	0.9194	0.9216	0.9159	0.913 9	
Winer	0.7375	0.7316	0.7747	0.749 9	
Specklenois e	0.8791	0.8612	0.8621	0.837 0	

Table 3: The NC Values for Different Attacks Implemented to Test Images for the QRD-FIS Algorithm

Our method used Mamdani -fuzzy inference system to generate the weighting factor for embedding the watermark in order to control balance achieved between robustness and imperceptibility and that the values of the robustness and imperceptibility vary by the value of weighting factor.

The following are the watermarked images and the extracted watermark image from each one respectively after attacks implementation:

Attack	Image	Image		
Extracted watermark	1	2	Image3	Image 4
Salt and Pepper %1	R			
Extracted watermark	MATH MATH HTAM	MATH MATH HTAM	MATH MATH MATH	MATH MATH MATH
JPEG Compression	R			
Extracted watermark	MATH MATH MATH	MATH MATH MATH	MATH MATH MATH	MATH MATH MATH
Gaussian noise				
Extracted watermark	iati. Nath Nath	MATH:	MATH MATH MATH	多至等
Winer				
Extracted watermark				
Specklenoise				



Table 4: Test OriginalImages and Watermarked Images after Attacks

VII. CONCLUSION

The aim of the proposed algorithm is to introduce a combination of the linear algebra decomposition method QR and the Fuzzy inference system (FIS). In order to achieve the determined goal, HVS, FIS, and QR are used together. The watermarking technique given in this paper involves two basic parameters of the HVS model namely Edge and Contrast Sensitivity computed using block threshold value and block variance. These HVS parameters are modeled using inference system to implement watermarking algorithm using four different grayscale images. So, imperceptibility is then enhanced and can be seen from the results that the imperceptibility of the proposed scheme is good or acceptable comparing with existing methods. The robustness is achieved using QR depending on the properties of the R matrix. The perceptible quality is good as indicated by the PSNR values and the watermark extraction is also found to be good as indicated by good values of the NC between the embedded and the extracted watermark. It is concluded that the embedding and extraction of the proposed algorithm are well optimized.

REFERENCES

- E.H. Mamdani and S. Assilian,"An Experiment in Linguistic Synthesis with a Fuzzy Logic Controller,"International Journal ofMan-Machine Studies, vol.7,pp. 1–13, 1975.
- [2] J.Guruand H.Damecha," Digital Watermarking Classification: A Survey, "International Journal of Computer Science Trends and Technology (IJCST), Vol.2, No.5, 2014.
- [3] M. Imran, B and A. Harvey, "A Blind Adaptive Color ImageWatermarking Scheme Based on Principal Component Analysis, Singular Value Decomposition and Human Visual System,"Radioengineering, vol. 26, pp. 823-834, 2017.
- [4] M. Imran, A. Ghafoor and M. M. Riaz, "Adaptive watermarking technique based on human visual system and fuzzy inference system," IEEE International Symposium on Circuits and Systems (ISCAS2013), pp. 2816-2819,2013.
- [5] R. K.ArunandT.V. N. Rao, "Digital Image Watermarking using Fuzzy Logic and Genetic Algorithm,"International Journal of Computer Trends and Technology (IJCTT) – Vol. 41,pp. 101-105, 2016.
- [6] S. Lalani and D. D. Doye, "Discrete Wavelet Transform and a Singular Value Decomposition Technique for Watermarking Based on an Adaptive Fuzzy Inference System," J Inf Process Syst, Vol.13, No.2, pp. 340~347, April 2017.
- [7] Anita and A. Parmar, "Image security using watermarking based on DWT-SVD and Fuzzy Logic," 2015 4th International Conference on Reliability, Infocom Technologies and Optimization (ICRITO) (Trends and Future Directions), pp. 1-6. Noida, 2015.

- [8] H. Mokhtar and B. Manjula, "A Hybrid Approach for SVD and Neural Networks Based Robust Image Watermarking," International Journal of Computer Trends and Technology (IJCTT), Vol. 61, No. 2,pp. 117-121, 2018.
- [9] S.K. Jayanthi and K. Sridevi, "Region of Non Interest based Medical Image Authentication in Wavelet Domain Using Fuzzy Inference System," International Journal of Pure and Applied Mathematics, Vol. 114 No. 11,pp. 199-209, 2017.
- Applied Mathematics, Vol. 114 No. 11,pp. 199-209, 2017.

 [10] J. Fan and Y. Wu, "Watermarking Algorithm Based on Kernel Fuzzy Clustering and Singular Value Decomposition in the Complex Wavelet Transform Domain," International Conference of Information Technology, ComputerEngineering and Management Sciences, pp. 42-46.Nanjing, Jiangsu, 2011.

ISSN: 2231-2803

- [11] B .D. Moor and P.V Dooren, "Generalizations of the singular value and QR decompositions," SIAM JMatrix Anal Appl,vol. 13, pp. 993–1014, 1992.
- [12] N.Ahmed, T.Natarajan.andK. R. Rao, (January 1974), "Discrete Cosine Transform," IEEE Transactions on Computers, vol.23 ,pp.90–93.
- [13] K.Rao and P.Yip, "Discrete Cosine Transform: Algorithms, Advantages, Applications," Boston: Academic Press, 1990.
 [14] T. Takagi and M, Sugeno, "Fuzzy Identification of System
- [14] T. Takagi and M, Sugeno, "Fuzzy Identification of System and Its Applications to modeling and Control," IEEE Transaction on Systems, Man and Cybernetics, vol.15, pp.116-132, 1985.
- [15] L.A. Zadeh, "Fuzzy Logic and Soft Computing: Issues, Contentions and Perspectives," In: Proc. of IIZUKA'94: Third Int.Conf. on Fuzzy Logic, Neural Nets and Soft Computing, Iizuka, Japan, pp. 1-2, 1994.